OOH MOBILITY TRACKER

INSIGHT INTO CONSUMER MOVEMENT THROUGHOUT COVID-19 RESTRICTION LEVELS

LOCKDOWN ALERT LEVEL 3.1

JULY 2020



STRICTER LOCKDOWN RULES NOT ON THE CARDS FOR GAUTENG

The provincial executive committee met over the weekend but spokesperson Thabo Masebe said that it **did not discuss the prospect of Gauteng moving back to a hard lockdown.**

"We did not even discuss a hard lockdown. What we discussed as the provincial government is that we fully appreciate and support the strategy that is being implemented, the risk-adjusted and we also understand that under level 3 lockdown, we should allow the economy to reopen."

Alexander Forbes chief economist Isaiah Mhlanga thinks it will be difficult for government to go back to a hard lockdown. "It would hurt the economy further, it would be to the detriment to the fiscus and livelihoods of people," he said. Mhlanga noted that hospitals are already full, and infection cannot necessarily be controlled by a lockdown.

LOCKDOWN ALERT LEVEL 3.1

INDUSTRIES PERMITTED TO OPERATE

WHAT'S ALLOWED

Full reopening of the retail sector

Sale of alcohol Mon - Thu

Re-opening of cinemas, sit-in at restaurants, theatres and casinos – subject to adherence to all health protocols

Personal care services, including hairdressing, beauty treatments, make -up, nail salons, piercing and tattoo parlours

WHAT'S NOT ALLOWED

The consumption of alcohol at or in a place of sale

Sale of tobacco

Tourist attractions and entertainment activities

Conferences and events

Short term home-sharing /letting/leasing/rental for leisure purposes

PUBLIC TRANSPORT RESTRICTIONS

WHAT'S ALLOWED

Bus services, taxi services, e-hailing and private motor vehicles may operate at all times of the day, with limitations on vehicle capacity and stringent hygiene requirements

New directives which allow for increased travelling:

- Approved inter-provincial travel to use longdistance public transport (permit is required)
- Airports re-open for necessary domestic business travel from 15 June
- PRASA routes reopen

WHAT'S NOT ALLOWED

Domestic passenger air travel for leisure purposes & all international passenger flights

MOVEMENT RESTRICTIONS

WHAT'S ALLOWED

Schools re-open for all grade 7 & 12 learner other grades will be staggered, with some students returning 6 July and the rest on 3 August

People may only leave their homes for work, to procure groceries and essential services, exercise or perform any of the other activities permitted under Level 3

- Run, cycle or walk exercise times will now be between 06:00 18:00
- More than 8 Million people return to work
- Work from home is still encouraged
- Partial reopening of places of worship

WHAT'S NOT ALLOWED

Visiting with family and friends

Exercising in groups

Attending large gatherings

Source: SA's risk-adjusted strategy for economic activity, Businesstech.co.za, The Citizen



LOCKDOWN ALERT LEVEL 3.1



-14% Decrease

RESIDENTIAL

We are still seeing an increase in residential movement as consumers are moving around to shop closer to home and to commute to work.

-30% -36%

-6% Decrease

PARKS

Mobility trends for places like national parks, public beaches, marinas, dog parks, plazas, and public gardens.

CHANGE IN MOBILITY

Comparison Periods:

- Baseline: Median value for corresponding day of the week, period 3 Jan–6 Feb 2020
- Level 5: % change as of 11 April 2020
- Level 4: % change as of 7 May 2020
- Level 3: % change as 27 June 2020



-46%

-56% ^{-52%}

+42% Uplift

+15% Uplift

-10%

Mobility trends for places like grocery markets, food warehouses, specialty food shops, drug stores &

WORKPLACES

The majority of the workforce is

back at work and back on the

roads, with work from home &

flexi-hours still encouraged.

pharmacies.

GROCERY &

PHARMACY

-26%

+22% Uplift

-45%

-59%

+14% Uplift

-78%

RETAIL & RECREATION

Mobility trends for places like restaurants, cafes, shopping centres, theme parks, museums, libraries, and movie theatres.

PUBLIC TRANSPORT

Mobility trends for places like public transport hubs such as bus, taxi and train.

1005.

ROAD COMMUTERS

LOCKDOWN ALERT LEVEL 3.1

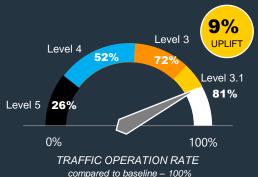
KEY CHANGES

- With the easing of lockdown rules, public transit use and driving is increasing as people step out of confinement and move around again
- Traffic operation rate is tracking at 81% compared to baseline
- Workplace mobility is tracking at 90%, Google Mobility reports workplaces to be down only 10% compared to the base period
- **Mpumalanga** has the **highest traffic operation rate**, reaching 86% in advanced lockdown level 3
- We are seeing the biggest uplift in traffic in the North West, at 14%
- Traffic operation rate in peri-urban areas is almost back to "normal", tracking at 92%





LOCKDOWN ALERT LEVEL 3.1

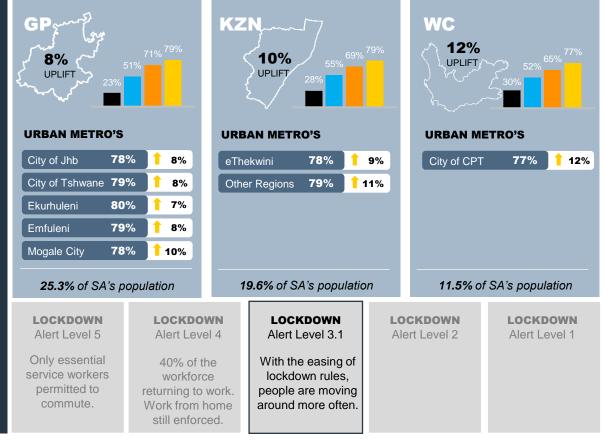


Comparison Periods:

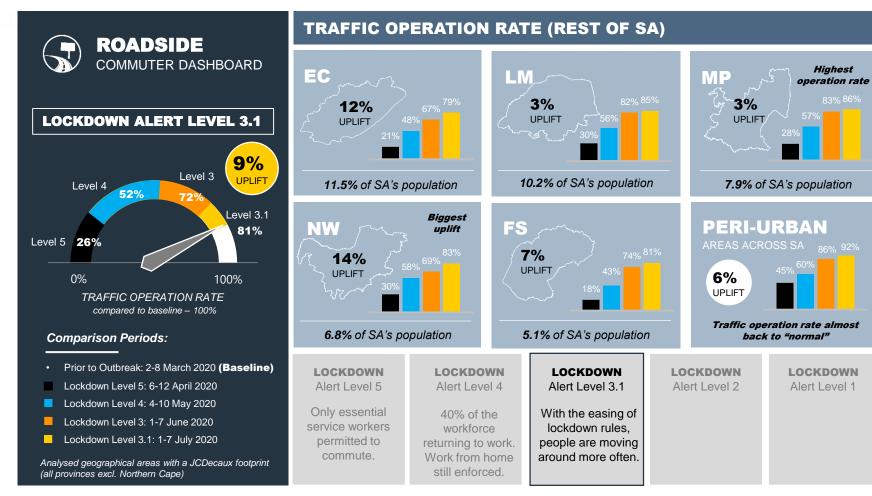
- Prior to Outbreak: 2-8 March 2020 (Baseline)
- Lockdown Level 5: 6-12 April 2020
- Lockdown Level 4: 4-10 May 2020
- Lockdown Level 3: 1-7 June 2020
- Lockdown Level 3.1: 1-7 July 2020

Analysed geographical areas with a JCDecaux footprint (all provinces excl. Northern Cape)

TRAFFIC OPERATION RATE (3 MAIN PROVINCES)



Source: SA's risk-adjusted strategy for economic activity, JCDecaux Business Intelligence (Refer to Methodology page), Businesstech.co.za, StatsSA, eNCA icdecauxafrica.com



Source: SA's risk-adjusted strategy for economic activity, JCDecaux Business Intelligence (Refer to Methodology page), Businesstech.co.za, StatsSA, eNCA icdecauxafrica.com

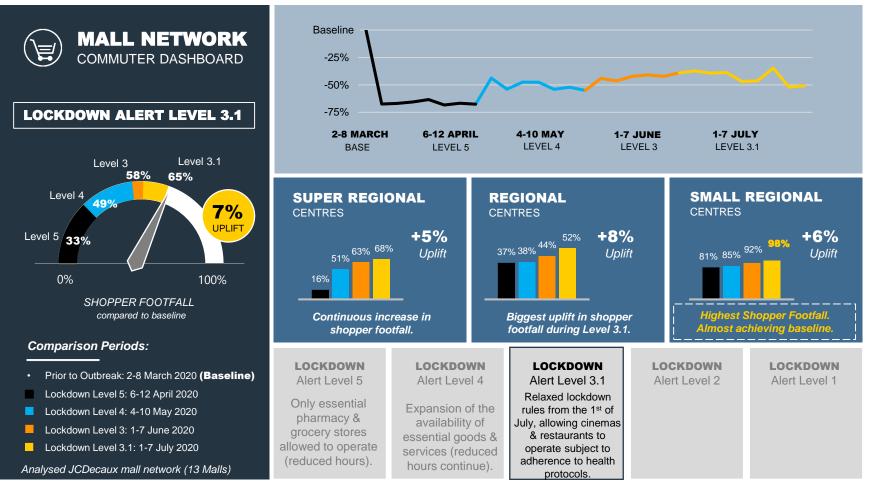
MALL SHOPPER FOOTFALL

LOCKDOWN ALERT LEVEL 3.1

KEY CHANGES

- Shopper Footfall is now tracking at 65% compared to the baseline, a 7% uplift from Level 3 shopper analysis
- Impacted by the relaxed lockdown rules from the 1st of July, allowing cinemas & restaurants to operate subject to adherence to health protocols
- Continuous increase in shoppers across super-regional, regional & small regional centres
 - Small regional centres are tracking at 98% of footfall compared to the base period
- Western Cape has the highest uplift in shopper footfall, at 15%
- Vincent Park, Eastern Cape, continues to have more shoppers during lockdown
 - 19% more shoppers compared to baseline





Source: SA's risk-adjusted strategy for economic activity, Liberty2Degrees & Old Mutual Mall Footfall (Sensor Systems)

jcdecauxafrica.com



MALL NETWORK COMMUTER DASHBOARD

LOCKDOWN ALERT LEVEL 3.1

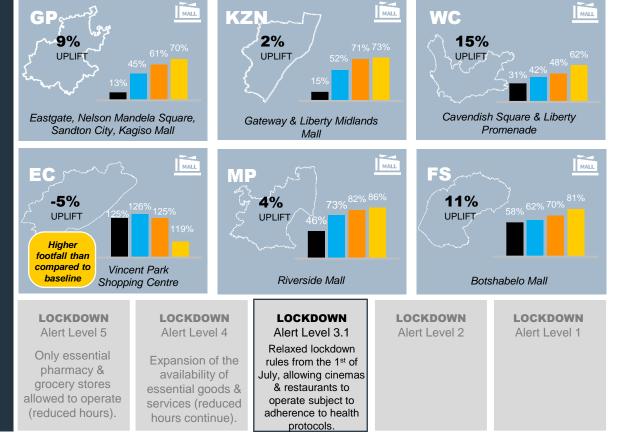


Comparison Periods:

- Prior to Outbreak: 2-8 March 2020 (Baseline)
- Lockdown Level 5: 6-12 April 2020
- Lockdown Level 4: 4-10 May 2020
- Lockdown Level 3: 1-7 June 2020
- Lockdown Level 3.1: 1-7 July 2020

Analysed JCDecaux mall network (13 Malls)



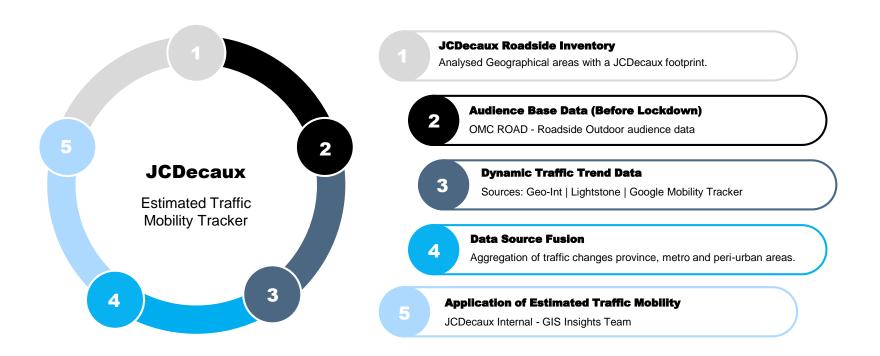


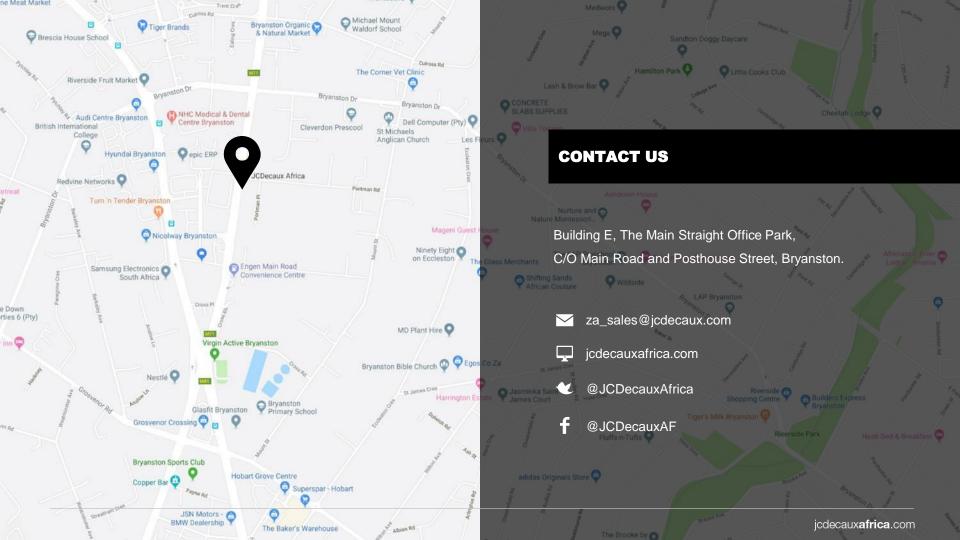
Source: SA's risk-adjusted strategy for economic activity, Liberty2Degrees & Old Mutual Mall Footfall (Sensor Systems)

jcdecauxafrica.com

METHODOLOGY ROAD TRAFFIC ANALYSIS

The building blocks for calculating the estimated traffic mobility per geographic area.





THANK YOU

The information and contents of this document is only for the intended recipient and may not be used, published or distributed without the prior express written consent of JCDecaux. Where reuse of this document is authorized by JCDecaux in writing, such reuse shall be subject to inter alia the appropriate attributions and acknowledgments. The opinions expressed in this document are in good faith and such opinions may have been based on or derived from several sources, including online sources, as referenced in the document, and JCDecaux makes no representations and gives no warranties of whatever nature in respect of the content of this document, including but not limited to, the accuracy or completeness of any information, facts and/or opinions contained herein. Where this document contains references or hyperlinks to websites or sources, JCDecaux is not responsible for, inter alia, the content or availability of these websites or sources. JCDecaux, its affiliates and subsidiaries, and their respective directors, employees and agents, will not be held liable under any circumstances for the use of and/or reliance on the contents, opinions, estimates, forecasts and findings in this document. Any use of and/or reliance on the contents of this document is done so entirely at your own risk.